OYSTER PERPETUAL YACHT-MASTER



WEARING THE WATCH FOR THE FIRST TIME

Before being worn for the first time, or if it has stopped, a Rolex watch must be wound manually in order to function correctly and precisely. To wind the watch manually, unscrew the winding crown completely, then turn it several times clockwise. (Turning in the other direction has no effect.) A minimum of 25 turns is required for adequate partial winding. The watch will then be wound automatically as long as it is worn on the wrist. Carefully screw the crown back down against the case to ensure waterproofness.



The green seal accompanying your Rolex watch is a symbol of its status as a Superlative Chronometer. This exclusive designation attests that it has successfully undergone a series of specific final controls by Rolex in its own laboratories in addition to the official COSC certification of its movement. This unique testing of its chronometric precision, waterproofness, self-winding and reliability pushes back the boundaries of performance and makes Rolex a benchmark for excellence in mechanical watches. For further information, please visit rolex.com.



THE HEART OF THE YACHT-MASTER MODELS

OYSTER PERPETUAL YACHT-MASTER 4-5

USING YOUR WATCH

OVERVIEW

6-7

SETTING THE WATCH

8-11

EASYLINK COMFORT EXTENSION LINK 12-13

ROLEX GLIDELOCK FINE-ADJUSTMENT SYSTEM

12-13
14-15

ROLEX SERVICE CARING FOR YOUR ROLEX 16-17

AFTER-SALES SERVICE 18-19
WORLDWIDE SERVICE NETWORK 20

ROLEX.COM



YACHT MASTER

SUPERLATIVI CH

CHRONOMETER

OYSTER PERPETUAL YACHT-MASTER

Elegant and distinguished, the Oyster Perpetual Yacht-Master embodies the privileged ties between Rolex and the world of sailing. Its bidirectional rotatable 60-minute graduated bezel enables the wearer to read time intervals, such as elapsed time on the water, or calculate reference points. Its dial offers exceptional legibility thanks to the Chromalight hour markers and hands coated with a luminescent material emitting a long-lasting blue glow when in darkness.

Its case, guaranteed waterproof to a depth of 100 meters (330 feet), is a paragon of

robustness. The Triplock winding crown, with a triple waterproofness system, is protected by a crown guard that is an integral part of the middle case. The sapphire crystal, with a Cyclops lens at 3 o'clock, is virtually scratchproof and benefits from an anti-reflective coating.

The Oyster Perpetual Yacht-Master is equipped with a self-winding mechanical movement, entirely manufactured by Rolex.


OVERVIEW

Hour hand

THE HEART OF THE

YACHT-MASTER MODELS

- Minute hand
- Seconds hand
- Date window
- 60-minute graduated bidirectional rotatable bezel
- Triplock winding crown with triple waterproofness system



SETTING THE WATCH

Screwed-down position (position 0)

The crown is completely screwed down against the case. When the crown is in this position, the Oyster Perpetual Yacht-Master is guaranteed waterproof to a depth of 100 meters (330 feet).

Manual winding (position 1)

The crown is unscrewed. To wind the watch manually, turn the crown clockwise; turning in the other direction has no effect. When setting the watch for the first time or after the watch has stopped, complete a minimum of 25 turns for partial winding.



Initial winding and setting

- A. Wind the watch manually (position 1 see page 8).
- B. Note the date change at midnight, then set the time (position 3 see pages 10-11).
- C. Set the date (position 2 see pages 10-11).



After every use, carefully screw the crown back down against the case to guarantee the waterproofness. Return the crown to position 1 and apply light pressure on it while screwing it down clockwise against the case. The crown

should never be unscrewed underwater.

Setting the date (position 2)

The crown is unscrewed and pulled out to the first notch.

To set the date, turn the winding crown clockwise or counterclockwise depending on the model. Turning in the other direction has no effect or will manually wind the watch.

During this operation, the watch continues to function.

Setting the time (position 3)

The crown is unscrewed and pulled out to the second notch. The seconds hand is stopped, allowing you to set the time to the precise second. To set the hour and minute, turn the crown in either direction. To avoid confusion between am and pm hours, move the hour hand to 12 o'clock. If the date changes, it is midnight.



Arter every use, carefully screw the crown back down against the case to guarantee the waterproofness. Return the crown to position 1 and apply light pressure on it while screwing it down clockwise against the case. The crown should never be unscrewed underwater.

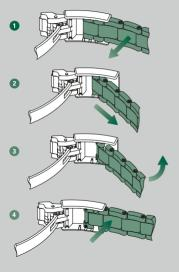
EASYLINK COMFORT EXTENSION LINK

VACHT-MASTER MODELS

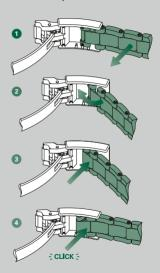


To ensure optimal comfort when wearing your watch, Rolex created the Easylink comfort extension link. Its exclusive design comprises a link that is pulled out or folded back on itself to adjust the length of the bracelet by approximately 5 mm, without the need for tools.

Adjusting from the short position to the long position

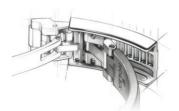


Adjusting from the long position to the short position



ROLEX GLIDELOCK FINE-ADJUSTMENT SYSTEM

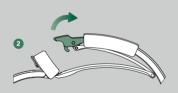
On the Oysterflex bracelet, the Rolex Glidelock system enables the bracelet length to be adjusted in approximately 2.5 mm increments up to around 15 mm.

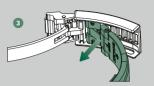


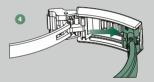
Adjusting the bracelet

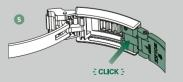
- 1 Open the safety catch
- Open the clasp
- 3 Pull on the bracelet to release it from the notch in the rack
- 4 Adjust the position of the bracelet to the desired length
- 5 Lock down the bracelet











CARING FOR YOUR ROLFX

VACHT-MASTER MODELS

Thanks to Rolex expertise, your watch will require very little day-to-day care. You can help preserve its luster by cleaning it occasionally with a microfiber cloth. You can also wash the case and bracelet from time to time using soapy water and a soft brush. After wearing your watch in the sea, it is important to rinse it with fresh water to remove any salt and sand deposits.

Before cleaning your watch, always ensure that the crown is screwed down properly against the case to guarantee waterproofness.

Rolex watch servicing ensures that your timepiece will continue to perform optimally and meet Rolex's stringent requirements in terms of precision, reliability and waterproofness throughout its life.

The timekeeping accuracy of your watch is largely dependent on high-performance lubricants specially developed by Rolex to minimize friction and prevent wear of components. To guarantee continued accuracy and waterproofness, Rolex recommends that you periodically return your watch to an Official Rolex Jeweler or

Service Center for professional servicing, which will always be carried out by a Rolex-approved watchmaker.

During a complete service, the watch is dismantled and all of its components – the case, bracelet and movement – are closely examined.

The movement is entirely disassembled and all the parts are carefully inspected. Those that no longer meet Rolex requirements are systematically replaced by new components. The movement is lubricated on reassembly. The case

and bracelet are re-polished or satinfinished according to their original finish, restoring their shine and luster while removing any marks or scratches.

At the end of the process, your Rolex watch undergoes a series of tests to verify its functions, waterproofness and power reserve, as well as the precision of its movement.

After a complete Rolex service, your watch is covered by a service warranty.

WORLDWIDE SERVICE NFTWORK

The network of Official Rolex Jewelers and Service Centers covers more than 100 countries around the world and draws on the expertise of highly skilled watchmakers, carefully selected and trained by Rolex.

VACHT-MASTER MODELS

For a list of Official Rolex Jewelers and Service Centers, please visit rolex.com.

Official Rolex Jewelers can advise you on all the technical aspects of your watch's functions. Whether your bracelet needs sizing or it is time for a complete service, highly qualified Rolex watchmakers are on hand worldwide to meet all of your service needs.

ROLEX.COM

We invite you to visit rolex.com, a privileged place to learn more about the functions of your Rolex watch and about the quality, know-how and fundamental values of the brand.

Welcome to the world of Rolex.

®Trademarks:











ROLEX, W, OYSTER, AIR-KING, CERACHROM, CHROMALIGHT, CHRONERGY, COSMOGRAPH, CROWNCLASP, CYCLOPS, DATEJUST, DAY-DATE, DAYTONA, DEEPSEA, EASYLINK, EVEROSE, EXPLORER, EXPLORER II, GMT-MASTER, GMT-MASTER II, JUBILEE, MICROSTELLA, MILGAUSS, OYSTERCLASP, OYSTERFLEX, OYSTERLOCK, OYSTER PERPETUAL, OYSTERSTEEL, PARACHROM, PARAFLEX, PEARLMASTER, PERPETUAL, PRESIDENT, RINGLOCK, RLX, ROLESIUM, ROLESOR, ROLEX GLIDELOCK, SAROS, SEA-DWELLER, SKY-DWELLER, SUBMARINER, SUNDUST, SYLOXI, TRIPLOCK, TWINLOCK, YACHT-MASTER. CELLINI.

Rolex reserves the right to modify the models illustrated in this publication at any time.

© Rolex Watch U.S.A., Inc., 650 Fifth Avenue, New York, NY 10019 IMR-YM-US-22 - 4.2022 - Printed in Switzerland

